

# DIRECTION TO MONITORING ROOM 6 AND MONITORING ROOM 7

## Please follow the steps below to reach Monitoring Room 6 and Monitoring Room 7:

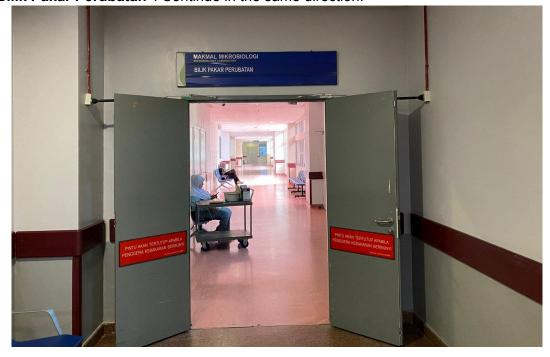
### 1) Start at the Elevator Lobby

Take the elevator to Level 5 (Menara Timur). Once you exit the elevator, turn left and follow the corridor.




## 2) Follow the Corridor

As you walk down the hallway, you will pass signs for "Makmal Mikrobiologi" and "Bilik Pakar Perubatan". Continue in the same direction.



3) Approach the Exit Door Area Walk straight until you reach the Exit door area. This is a key landmark to ensure you are heading the right way.




4) Look for Signage
Near the Exit door, you will see signs labeled "T8-5A" and "Bilik Pakar Perubatan". These indicate you are close to your destination.



## 5) Turn Left

At this location, **make a left turn** and continue along the new corridor.



## 6) Arrive at Your Destination

Proceed straight until you see the signs for "Monitoring Room 6" and "Monitoring Room 7". The rooms will be clearly marked.

